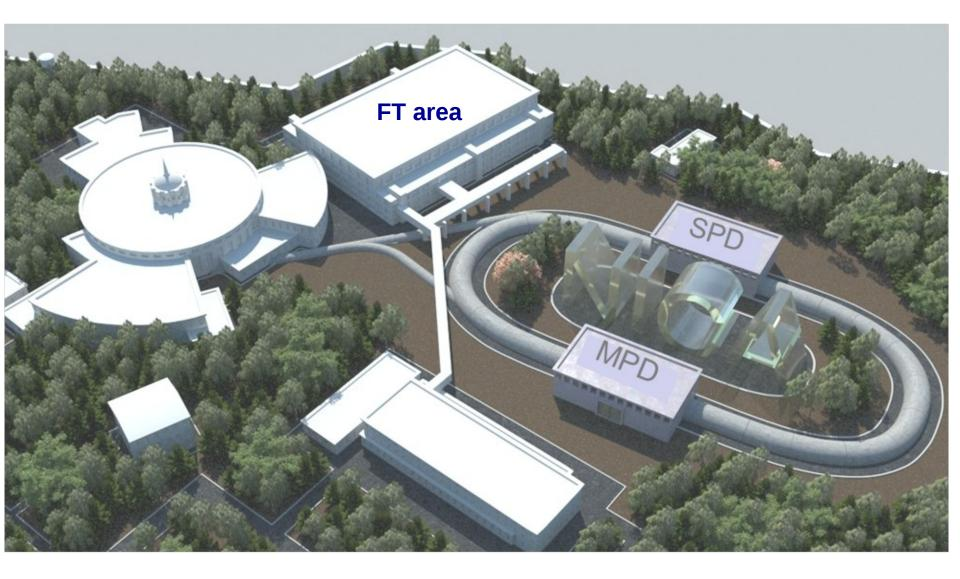
Study of the strange matter production in heavy ion collisions at Nuclotron: Baryonic Matter at Nuclotron (BM@N)




V.P.Ladygin for BMN Collaboration FAIR-NICA workshop, 2-4 April 2012

Nuclotron-based Ion Collider fAcility (NICA)



Nuclotron for FT experiments



- d, d1, Li,C... = 1 ÷ 6.0 GeV/u ion kinetic energy
- Au = 1 ÷ 4.65 GeV /u ion kinetic energy (10⁷ /sec with booster)
- **P** = 1 ÷ 12.6 GeV kinetic energy

Participants

Countries: Belarus, Bulgaria, Moldova, Romania, Russia, Slovakia, Ukraine + Germany + France

Russia: INR, SINP MSU, IHEP + 2 University **Germany**: GSI, Frankfurt U., Giessen U., FIAS

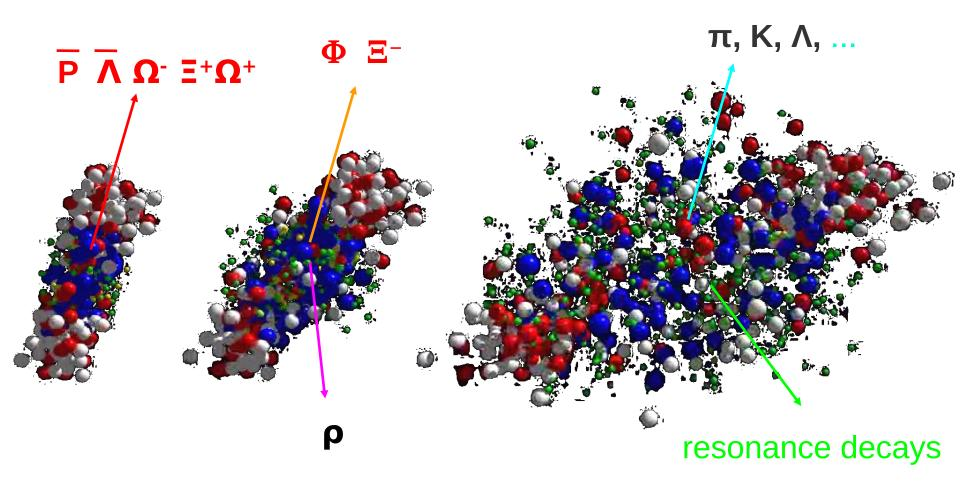
+Institutes from CBM-MPD Consortium

Goal of the experiment

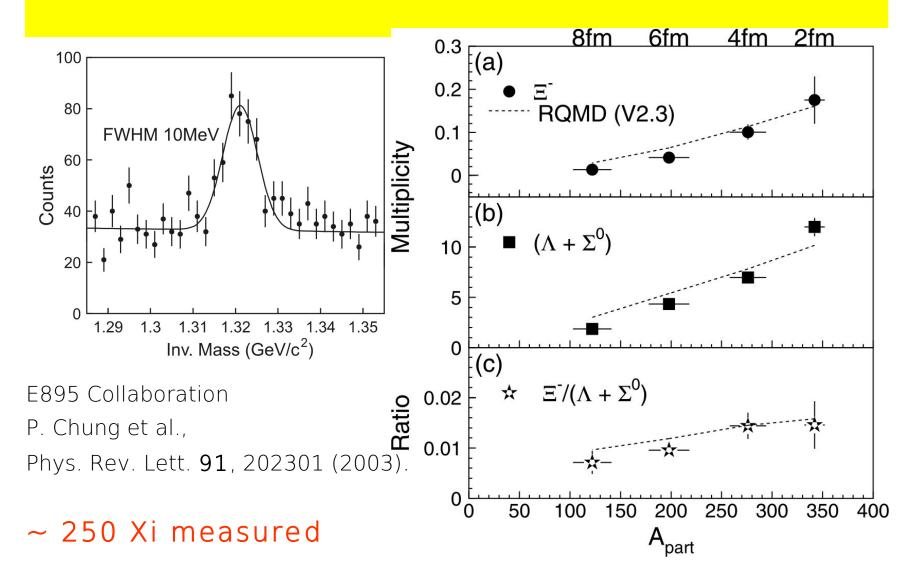
Measurements of the multistrange objects (Ξ , Ω , exotics) and hypernuclei in heavy ions collisions using extracted beams at Nuclotron close to the **threshold production** at the nuclear density of about **3-4** ρ_0

The detector for the first stage of the experiment will be based on the developments for CBM, MPD and SPD (HADES)

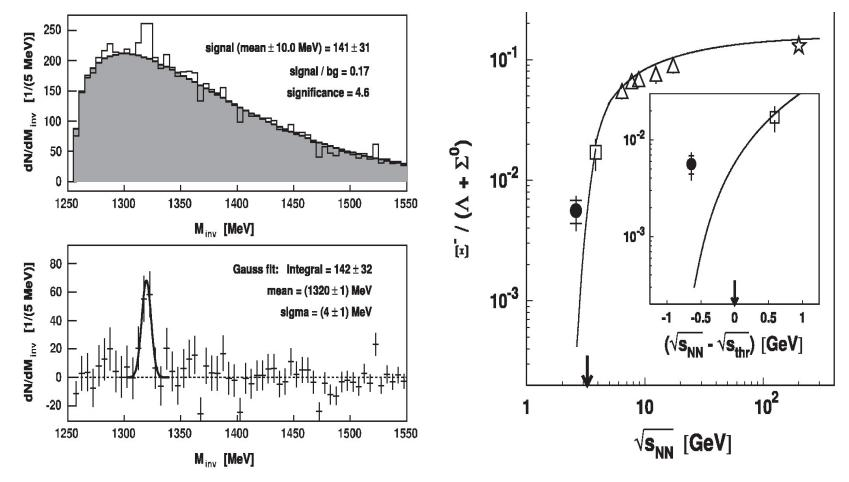
Messengers from the dense fireball at Nuclotron beam energies



Ξ⁻ Hyperons at AGS: Au+Au 6 AGeV



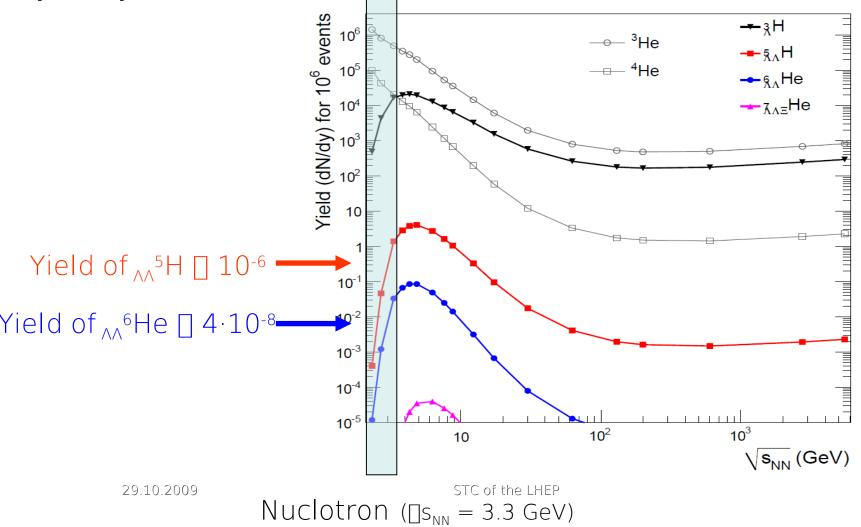
Deep sub-threshold E⁻ production in Ar+KCl at 1.76 GeV at HADES



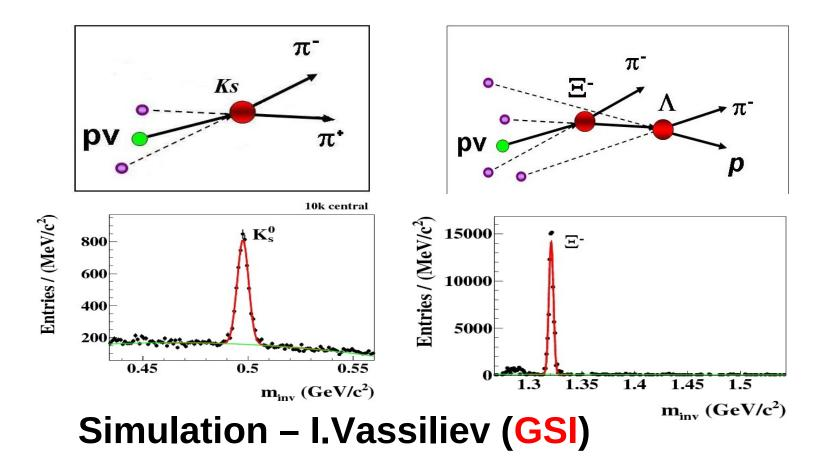
Yield of (multi-s) hypernuclei in A+A collisions

Thermal model:

A. Andronic, P. Braun-Munzinger, J. Stachel, H. Stöcker, arXiv:1010.2995v1 [nucl-th]

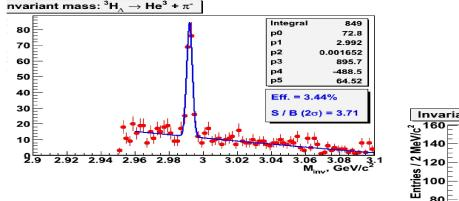


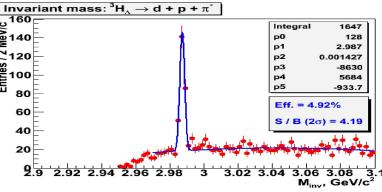
Feasibility studies for large aperture setup layout at 4 GeV



Hypernuclei production for large aperture layout at 4GeV

${}^{3}H_{\Lambda}$ reconstruction in CBM (200k events)





Simulation – A.Zinchenko et al. (LHEP JINR)

Counting rate and beam time estimation

Hyperons production in Au+Au @ 4 GeV

Particle	EthrNN			3	Yield/s	Yield/week	
	GeV	central	m.bias	%	m. bias	m. bias	
ΞT	3.7	1 · 10 ⁻¹	2.5 · 10 ⁻²	3	75	$4.5 \cdot 10^{7}$	
Ω¯	6.9	2 · 10 ⁻³	5 · 10 ⁻⁴	3	1.5	$9\cdot 10^5$	
Anti-∧	7.1	2·10 ⁻⁴	5 · 10 ⁻⁵	15	0.15	$9\cdot 10^4$	
Ξ+	9.0	6 · 10 ⁻⁵	1.5 · 10-5	3	4.5 · 10 ⁻²	$2.7\cdot 10^4$	
Ω ⁺	12.7	1 · 10 ⁻⁵	2.5 · 10 ⁻⁶	3	7.5 · 10 ⁻³	$4.5 \cdot 10^{3}$	

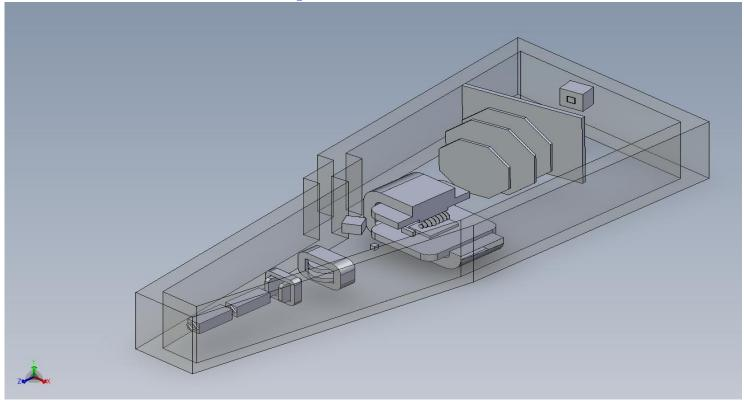
Hypernuclei production in Au+Au @ 4 GeV

	Hyper	М	3	Yield/s	Yield/week
	nuclei	central	%	central	central
[3 H	2·10 ⁻²	8	16	10 ⁷
	^v₂PH	1·10 ⁻⁶	1	1·10 ⁻⁴	60
[^₀He	3·10 ⁻⁸	1	3·10⁻ ⁶	1.8

0.1 MHz min.bias interactions

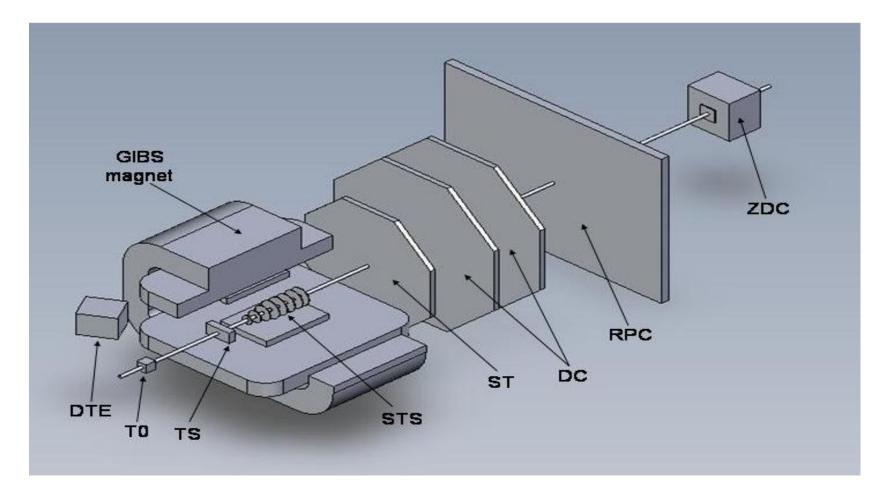
(beam is 10⁷ Au/sec and thin - 1% Au target)

The detection system at the beamline 6V in the experimental hall 205

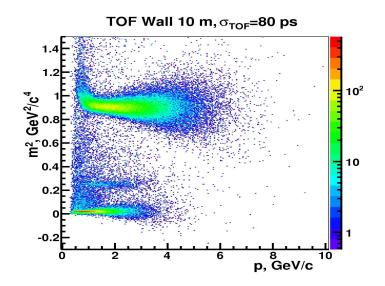


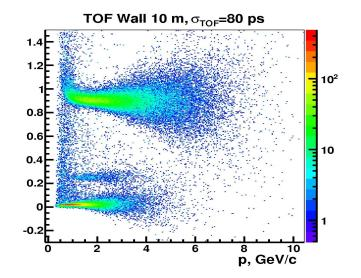
At the first stage of the experiment the existing magnetic optics: 2 lenses, 2 rotating magnets and large analyzing magnet of the 6V beamline will be used.

Large Acceptance Spectrometer with Tracker




PID using TOF and momentum

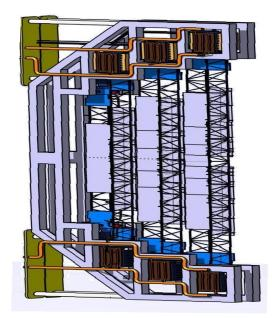




Au+Au @3.5 GeV Cu+Cu @ 5 GeV TOF baseline of 10m and resolution 80 ps provides the good PID Simulation- T.Vasiliev (LHEP-JINR) 15

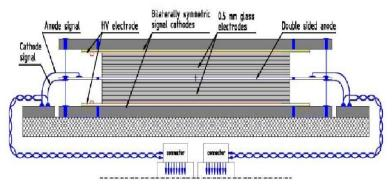
Tracker (silicon or hybrid)



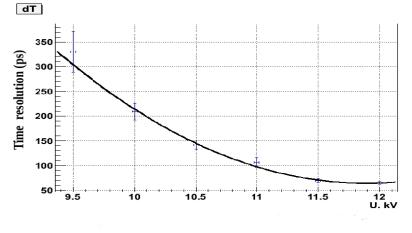


For Nuclotron experiment alsoCBM GSI8 Stations (last 4 with smaller size)MPD JINR(last 4 - GEMs and straws)

TOF system (mRPC)



Symmetrical structure, differential readout





MPD-TOF JINR

Outer tracker (DC and ST)






2 Drift Chambers (NA48 JINR/CERN)

Straw Tubes Station (CBM GSI, MPD JINR)


T0 for TOF system

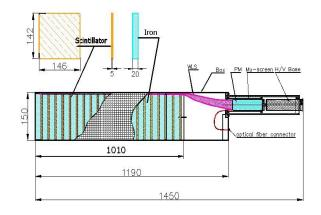




Diamond detector with good timing resolution SciFi detectors for low intensity (and test) beam

Zero Degree Calorimeter

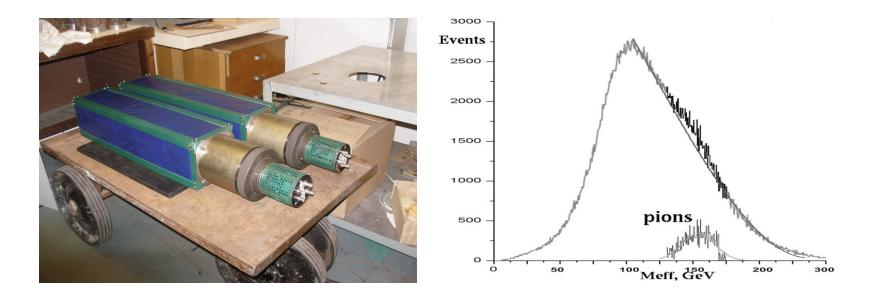




PSD-type (CBM/NA61 INR)

HCAL-type (COMPASS JINR/IHEP)

Detector of Transverse Energy



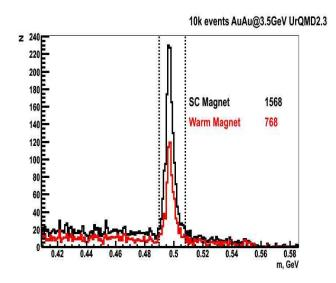
(INR/JINR)

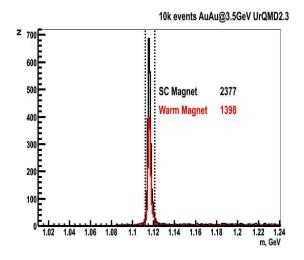
DTE is 30 blocks of 15x15 cm² and 14 X₀ scintillating glass SGS1

(from **PINOT** spectrometer).

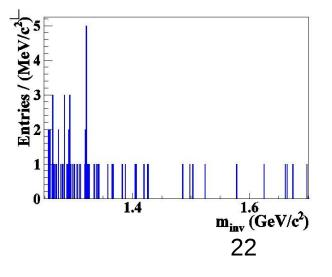
Test beam with 2 blocks at ITS at Nuclotron

Feasibility studies for Nuclotron experiment (CBM SC magnet)

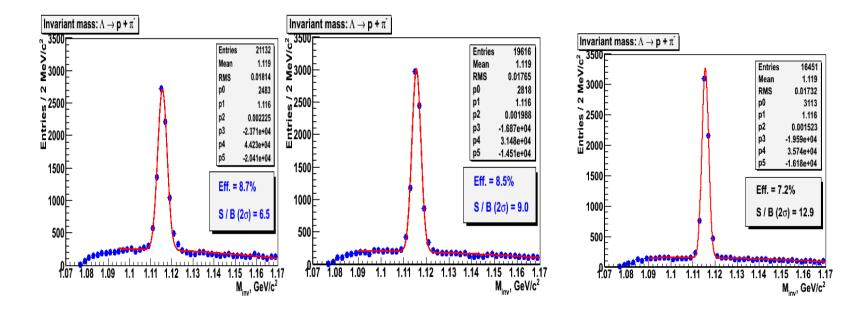




The detection efficiency 2 times less than for CBM (from simulation performed At JINR and GSI)



Simulation: B scale



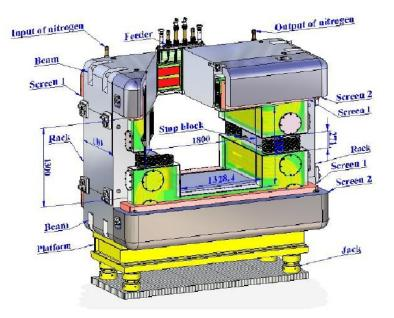
Bmax

1.0

B=0.50.67A.Zinchenko (LHEP JINR)

Possible enlargement of the acceptance

- Ω-hyperons reconstruction requires PID by TOF. It is neccessary to increase the acceptance.
- **1. Enlarge the distance between the poles of existing WM.**
- 2. The use of one of the versions of SC magnet developed for CBM.



Further simulation is required!

Steps in 2011 (Phase0)

Site preparation

Magnetic elements of 6V beamline reparation


- **Technical Requirement for the site and the beam**
- **Magnetic optics calculations**
- Simulation and setup optimization
- **Project preparation**
- **Urgent expences (minimal R&D, PMTs etc.)**
- **Test beam in the Dec. 2011 Nuclotron run**

BM@N area in November 2011



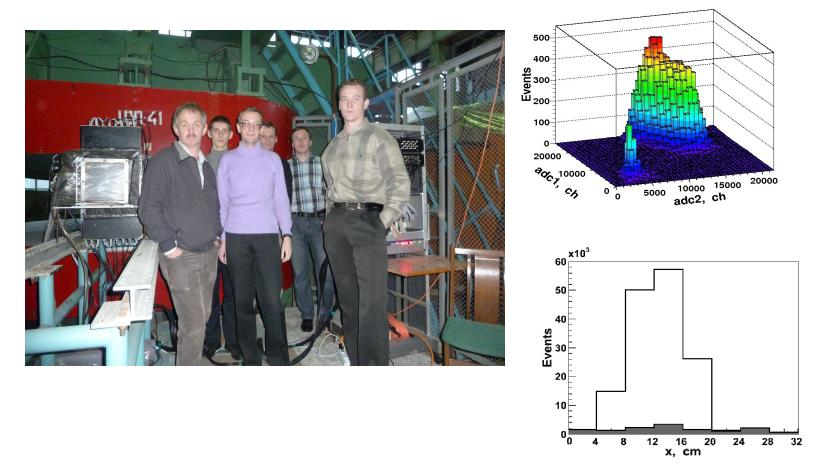






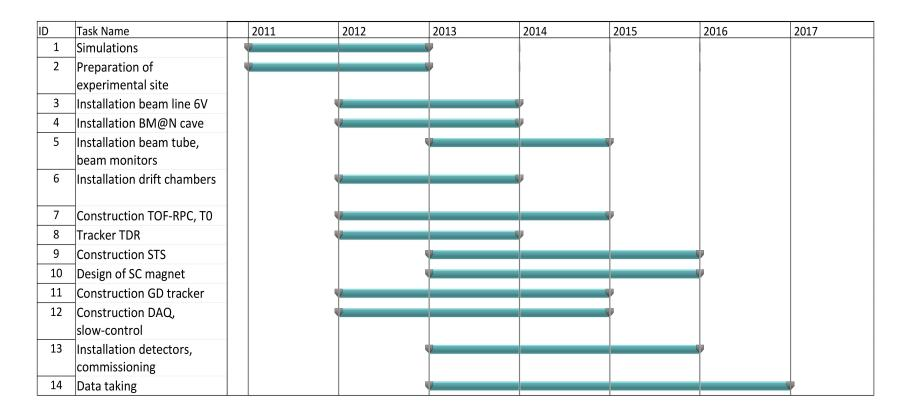
Ready for testbeam with carbon at 6V beamline

December 2011 carbon test beam results



The measurements at 3.42 A GeV at Nuclotron with carbon beam and the existing beamlines are feasible!

Time table of the experiment



Phase0 (2011) – The site preparation and simulation Phase1 (2012-2014)–The detector construction and commissioning Phase2 (2015-....) - The data taking at 3.5, 4.0 and 4.65 A GeV

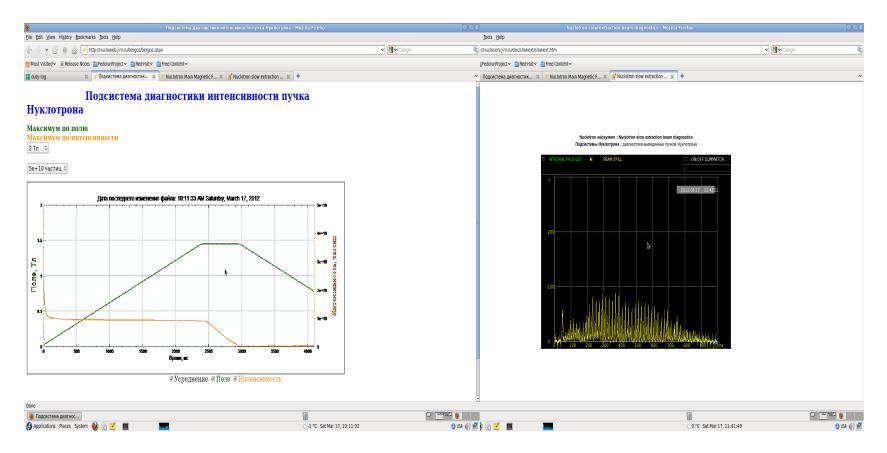
Status of the experiment in 2012

- 1. The experiment is approved by JINR PAC for 2012 with the first priority for the comprehensive TDR preparation
- 2. Money for infrastructure and prototypes for 2012 are supplied from JINR budget in full volume

We are forming now the working groups (InfraStructure, Electronic-Trigger - February 2012 Centrality Detectors, Silicon Tracker – March 2012

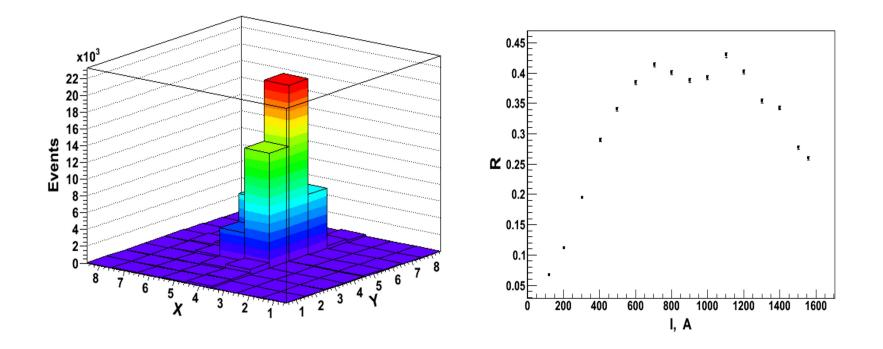
Gaseous Tracker, TOF, Simulation&Reconstruction - April 2012 Physics - June-July 2012

March 2012 deuteron test beam at 4 GeV



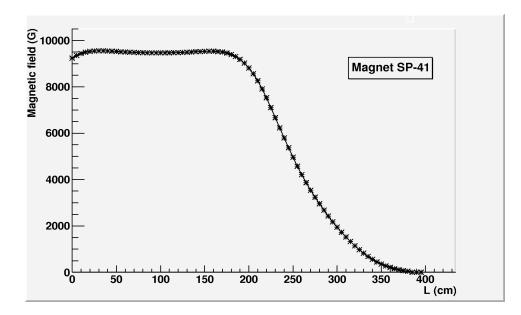
Needs to increase the ramp velocity to 6kGs/s and duration of the flattop in order to have duty factor 0.5

17 March 2012 deuteron test beam results



- **1.** The measurements at **3.5** and **4.0** A GeV at Nuclotron with the existing beamlines are feasible.
- 2. Test beam (protons and deuterons) can be provided in the energy range 1-4 GeV/nucleon.

Analyzing magnet SP-41 (warm)



The field integral is 2 T·m at the max. current (1900 A) In March 2012 run the current up to 1570 A was used.

This will allow to perform the measurements up to 4.65 A GeV (maximal energy of Au-beam)

Further steps in 2012

- 1. Test beam in February-March with 3.5-4.0 A GeV deuterons (done).
- 2. Working groups, definition of the minimal configuration for the experiment.
- 3. Infrastructure for the experiment and detectors manufacture.
- 4. Test beam in November 2012 reading of several different detectors.

2012-2013

1. End of 2012 – LoI, CDR, TDR for the start version

- 2. End of 2013 TDR (STS+ GD-tracker)
- 3. Hopefully, end 2013 first stage of the setup (magnetic spectrometer option and test beam area) will be ready.
- 4. 2012-2013 agreements, fundings.

Life after 2016

Assuming that there will be a life after 21.12.2012, the following question arises: If there will a room for BM@N during CBM&HADES at SIS100 and MPD at NICA ?

Answer: Yes, but we have to find the unique branch

Options: large aperture, fine electromagnetic calorimetry, wide scientific program (including spin effects)

Strong theoretical support is required!

Conclusions

- High discovery potential, new insight of the problem
- Frontier for the large scale experiments (CBM, MPD, SPD etc.)
- New detector technologies for JINR home experiments



- Inevitable step in the collider experiments (MPD and SPD) realization
- Young JINR scientists perspectives

Backup slides

JINR budget request

Form Nº29

Estimate of the JINR budget expences for the project: **Study of the strange matter production in the heavy ion collisions at Nuclotron** (**BM@N project**).

N₂	Title of the expences	Total	1	2	3	4	5
		cost, k\$	year	year	year	year	year
	Direct expences	3300	700	900	700	500	500
1.	Accelerator Nuclotron (hours)	2500	100	300	500	-500	600
2.	Computing						
3. 4. 5.	Computer network						
4.	Design office (n.hours)	5000	1500	1500	1000	500	500
5.	Model shop (n.hours))	5500	1200	1200	1200	1000	900
6.	Matherials	1100	250	300	230	160	160
7.	Equipment	1400	300	440	310	180	170
8.	Payment of SEW, made on the agreements	500	100	100	100	100	100
9.	Travel expences, including	300	50	60	60	60	70
	a) countries of the non- rouble zone	250	40	50	50	50	60
	b) rouble zone	50	10	10	10	10	10
	c) travels on the contracts						

Project leader

LHEP Director

Leading economist

Ladygin V.P.

Kekelidze V.D.

Volkova G.G.

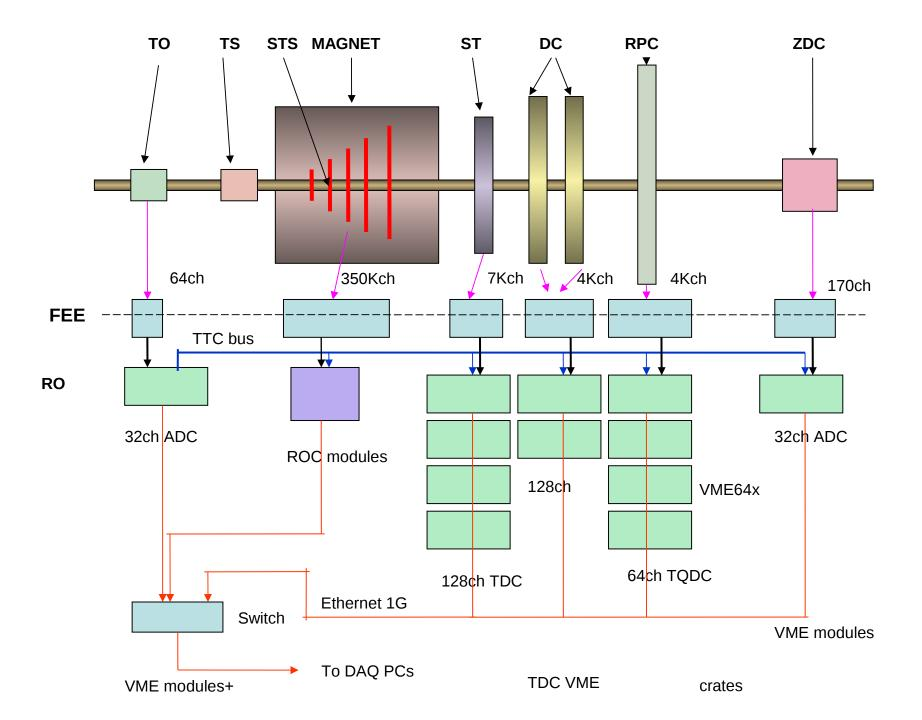
of LHEP

Total request

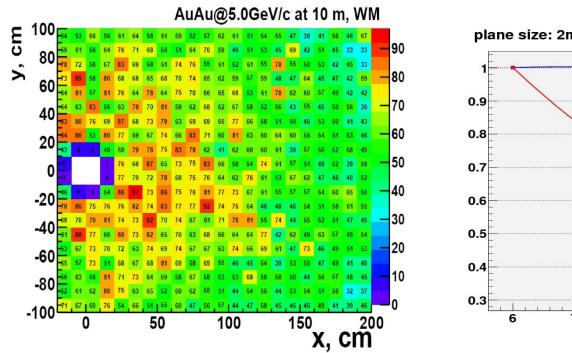
Form Nº 26

Suggested time-table and wherewithal for realization of project: Study of the strange matter production in the heavy ion collisions at Nuclotron (<u>BM@N</u> project).

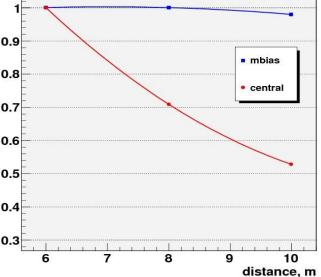
Name of components and systems at plants, resources, funding sources		is at plants,	Cost of components (k\$) of plant. Resources	Proposals of laboratories on financing and resources					
			requirements	1 y.	2у.	Зу.	4 y.	5 y.	
pus		Detectors	4500	300	500	2000	1200	500	
rquipment and	matherials	Registration electronics	3500	300	500	1500	1100	100	
2	8	Protutypes	500	100	150	150	50	50	
		Infrastructure	1200	100	300	400	200	200	
		DAQ/FLES	500	50	50	150	200	50	
()ther	2	JINR model shop							
) sac	Hours	Design office	5000 hours	1500	1500	1000	500	500	
resources		LHEP model shop	5500 hours	1200	1200	1200	1000	900	
	Haus	Accelerator Nuclotron Reactor Computing	2500 hours	100	300	500	500	600	
		Operating costs							
and		Budget cost	3300	700	900	700	500	500	
Sources and	Rugder	including currency amount	300	50	60	60	60	70	
fundings	Out budget	Collaboration holding Grants Sponsors Contracts	200	100	100	100	100	100	
		Other sources	6700	100	560	3460	2210	370	
PROJECT LEADER Ladygin V.P.									



TOF acceptance

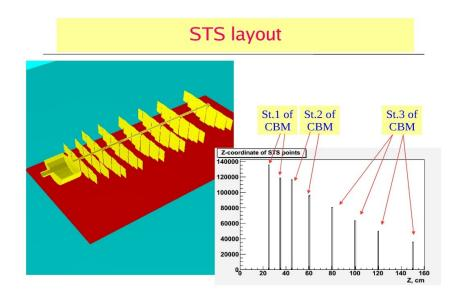


plane size: 2m x 4m, beam hole: 0.2m x 0.2m

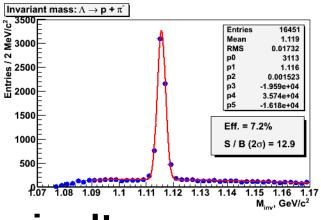


41

Feasibility studies with existing warm magnet



3 times less efficiency After minor optimizationgood agreement with previous simulations.



A.Zinchenko (LHEP JINR)

Further optimization is required!


Main subdetectors (tracking, particle ID & centrality





(CBM

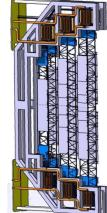
Outer Tracker: NA48 drift chambers



CBM/

INR


RPC TOF




Silicon Tracker System (CBM-GSI)



Demonstrator module







Front-end electronics board based on n-XYTER chip

> mockup of a tracker module